## ANRv220/RES

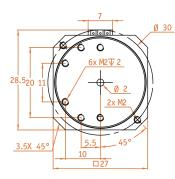


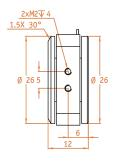
## Technical Specifications

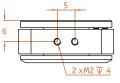
Technology	
travel mechanism	inertial piezo drive
positioner type	rotator
Size and Dimensions	
footprint; height	12x27; 28.5mm
weight	g
Materials	
positioner body	Beryllium Copper and Titanium
actuator	PZT ceramics
connecting wires	insulated twisted pair, copper
Options	
environmental options	/RT
Load (@ ambient conditions)	
maximum load	1 N
maximum dynamic torque around axis	1 Ncm
maximum torque perpendicular to axis	10 Ncm
Coarse Positioning Mode	
input voltage range	0 - 60 V
travel range (step mode)	360 °
maximum drive velocity @ 300 K	approx. 30 °/s
typical minimum step size @ 300 K	1 m°
typical minimum step size @ 4 K	0.5 m°
Fine Positioning Mode	
fine positioning resolution	μ°
fine angular positioning range @ 300 K	50 m°
fine angular positioning range @ 4 K	9 m°
input DC voltage range @ 300 K	0 - 100 V
input DC voltage range @ 4 K	0 - 150 V

Accuracy of Movement	
repeatability of step sizes	typically 5 % over full range
typ. forward / backward step asymmetry	typically 5 %
wobble	± 0.1 mrad
Position Encoder	
readout mechanism	resistive sensor
encoded travel range	315°
sensor power (when measuring)	0.01 - 1 mW
sensor resolution	approx. 6 m°
repeatability	50 m° (unidirectional)
linearity (over full travel)	<1%
Working Conditions	
mounting orientation	axis horizontal
magnetic field range	0 - 31 T
minimum pressure (/RT)	ambient
temperature range (/RT)	273K 373K
Connectors and Feedthroughs	
cable	30 cm cable with connector
connector type	2-pole pin plug, ø 0.5 mm, d = 2 mm
electrical feedthrough solution	VFT/LT
encoder connector	additional 3-pole plug
Versions	
/RT version	1006363

## Technical Drawings









All rights, including rights created by patent grant or registration of a utility model or design as well as rights of technical modifications are reserved. Delivery subject to availability. Designations may be trademarks, the use of which by third parties for their own purposes may violate the rights of the trademark owners. © attocube systems AG 2001-2018